



Scale References

To help you decide on the size and design of your David Trubridge light, please consider seeking out the AR (Augmented Reality) tools on our website. You can find the links just under the product selector dropdowns on each product page. Below are QR code links to our common sizes to get you started. Thanks!



Coral



Try other sizes on www.davidtrubridge.com



Floral



Try other sizes on www.davidtrubridge.com



Kina



Try other sizes on www.davidtrubridge.com



Kōura



Try other sizes on www.davidtrubridge.com



Snowflake



Try other sizes on www.davidtrubridge.com



Hīnak



Try other sizes on www.davidtrubridge.com



Nīkau



Try other sizes on www.davidtrubridge.com



Flax



Try other sizes on www.davidtrubridge.com

AR Tool

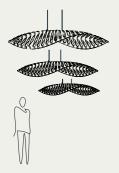
AR (Augmented Reality) is available for most of the David Trubridge range. Scan the QR codes below to start visualizing each design and the shadows.

Tips:

- AR works best during the day with good contrast.
- Use two fingers together, to rotate lights.
- Start the process close to where you want the light.
- Keep an eye on the scale, it should be 100%.

Limitations:

- Our models are set to about 2m (6ft) from the floor.
- It may not work well to move the light higher into the space.
- Some larger sizes are not included.
- Only Bamboo finish is viewable in AR. Colours may come soon!



Navicula



Try other sizes on www.davidtrubridge.com



Toru



Try other sizes on www.davidtrubridge.com



Maru



Try other sizes on www.davidtrubridge.com



Cloud



Try other sizes on www.davidtrubridge.com



Ebb



Try other sizes on www.davidtrubridge.com



Tu



Try other sizes on www.davidtrubridge.com



Sola



Sunflower



Coral 600mm. Shaun Lockyer Architects. Photo: Scott Burrows



Coral 600mm



Coral 600mm



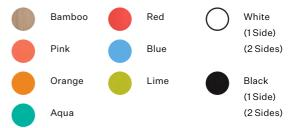


Coral

Coral is a designer pendant inspired by nature and geometric polyhedra. Coral was David's first launched lighting design which has informed the basis of all of our lights since! Coral has won numerous awards around the world and to date it is still our most popular design, some consider it a design classic.

Seed System Kitset
Bamboo Plywood
Nylon Clips (400-1200)
Aluminium rivets (1600)
E26/E27 Lamp holder
2-5m (10-25ft USA) cordset
Stainless Suspensions (where necessary)

Model	Diameter	Height
CORAL 400	400mm (16")	400mm (16")
CORAL 600	600mm (24")	600mm (24")
CORAL 800	800mm (31")	800mm (31")
CORAL 1000	1000mm (39")	1000mm (39")
CORAL 1200	1200mm (47")	1200mm (47")
CORAL 1600	1600mm (63")	1600mm (63")





Floral 600mm



Floral 600mm



Floral 800mm



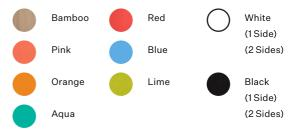


Floral

Floral was the second production light to be launched (after Coral), following an exploration by David into softening Coral's 'geometric feel'. If you look at the central junction of five of the shapes - you can see a pattern of a flower emerge. Floral has more organic language than Coral, whilst keeping the same structured and fragmented skin.

Seed System Kitset
Bamboo Plywood
Nylon Clips (400-1200)
Aluminium rivets (1600)
E26/E27 Lamp holder
2-5m (10-25ft USA) cordset
Stainless Suspensions (where necessary)

Model	Diameter	Height
FLORAL 400	400mm (16")	400mm (16")
FLORAL 600	600mm (24")	600mm (24")
FLORAL 800	800mm (31")	800mm (31")
FLORAL 1000	1000mm (39")	1000mm (39")
FLORAL 1200	1200mm (47")	1200mm (47")
FLORAL 1600	1600mm (63")	1600mm (63")





Kina 1000mm



Kina 800mm



Kina 1000mm





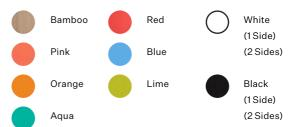


Kina

The form of our Kina light comes from the shell of a sea-urchin, which in New Zealand is called Kina by the indigenous Māori people. David saw one frozen under the Antarctic ice during a visit there in 2004.

Seed System Kitset Bamboo Plywood Nylon Clips E26/E27 Lamp holder 2-5m (10ft USA) cordset Stainless Suspensions (where necessary)

Model	Diameter	Height
KINA 440	440mm (17")	200mm (8")
KINA 600	600mm (24")	280mm (11")
KINA 800	800mm (31")	370mm (15")
KINA 1000	1000mm (39")	420mm (17")
KINA 1400	1400mm (55")	650mm (26")





Koura 1600mm. Scott Burrows Photography.



Kõura 500 table lamp



Kōura 500mm



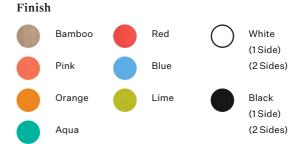
Kōura

The droplet-like form of Kōura mimics the curled form of our native freshwater shrimp kōura, named by the indigenous Māori people. David was also inspired by the intricately made traps used by early Māori to catch kōura.

Seed System Kitset
Bamboo Plywood
Nylon Clips
E26/E27 Lamp holder
2-5m (10-15ft USA) cordset
Stainless Suspensions (where necessary)



Model	Height	Diameter
KŌURA 500	500mm (20")	300mm (12")
KŌURA 750	750mm (29")	420mm (17")
KŌURA 1000	1000mm (39")	550mm (22")
KŌURA 1600	1600mm (63")	950mm (37")
KŌURA 2000	2000mm (79")	1100mm (43")
KŌURA 2400	2400mm (94")	1400mm (55")





Hīnaki 1400mm. SGA Architects, photo Simon Devitt.



Hīnaki 900mm. Architect Jason F. McLennan, photos Daniel Banko.



Hīnaki 900mm. Steven Lloyd Architects, photo Colleen Tunnicliff.



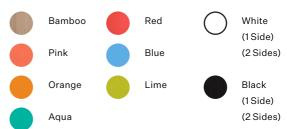


Hīnaki

Hīnaki was David's first exploration into lighting in 1995 when he made a prototype based on fish traps which are called hīnaki by Māori. Hīnaki traps were made from woven vines, some in amazingly beautiful forms.

Seed System Kitset
Bamboo Plywood
Nylon Clips
E26/E27 Lamp holder
2-5m (10-15ft USA) cordset
Stainless Suspensions (where necessary)

Model	Height	Diameter
HĪNAKI 500	500mm (20")	170mm (7")
HĪNAKI 900	900mm (35")	320mm (13")
HĪNAKI 1400	1400mm (55")	500mm (20")





Flax 800mm



Flax 800mm



Flax 800mm






Flax Pendant is based on the long slender leaves of the indigenous flax plant or harakeke in Māori that has long been grown for its valuable fibre. There is a Māori proverb about preserving important resources: If you cut the central stalk of the flax bush, where will the bellbird feed?



Seed System Kitset
Bamboo Plywood
Nylon Clips
E26/E27 Lamp holder
2-5m (10ft USA) cordset
Stainless Suspensions (where necessary)

Model	Diameter	Height
FLAX 800	800mm (31")	220mm (9")
FLAX 1500	1500mm (59")	325mm (13")





Sola 800mm.



Sola 800mm.



Sola 800mm.





Sola

Based on the same geometry as Coral and Floral with more connection points, creating an intensely intricate pattern. Designed as part of our lcarus installation (shown in Milan) which is based on the Greek myth about the boy who flew too close to the Sun. Sola represents the Sun which will get too hot if you fly too high.

Seed System Kitset Bamboo Plywood Nylon Clips E26/E27 Lamp holder 2-5m (10-15ft USA) cordset Stainless Suspensions

Model	Diameter	Height
SOLA 800	800mm (31")	800mm (31")
SOLA 1000	1000mm (39")	1000mm (39")
SOLA 1350	1350mm (53")	1350mm (53")





Snowflake 1000mm. Sarah Wood Photography.



Snowflake 1600mm.



Snowflake 1000mm.





Snowflake

Snowflake is assembled from a hexagonal snowflake shape which creates a repeating geometric pattern. The light was designed following a trip David made to Antarctica as a visiting artist.

Seed System Kitset
Bamboo Plywood
Nylon Clips
Aluminium rivets (1600)
E26/E27 Lamp holder
2-5m (10ft USA) cordset
Stainless Suspensions (where necessary)

Model	Diameter	Height
SNOWFLAKE 800	800 mm (31")	400mm (16")
SNOWFLAKE 1000	1000 mm (39")	500mm (20")
SNOWFLAKE 1600	1600 mm (63")	700mm (28")





Nīkau.



Nīkau.



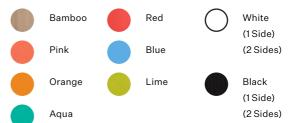
Nīkau

Nīkau is the only indigenous palm tree in New Zealand, named apparently because unlike the coconut palm familiar to Polynesians, it has no nuts. The fronds from the palm were traditionally used for thatching and weaving.

Bamboo Plywood Seed System Kitset Nylon Clips E26/E27 Lamp holder 3m (15ft USA) cordset



Model	Height	Diameter
NĪKAU	1615mm (64")	405mm (16")





Sunflower Small.



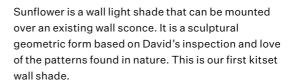
Sunflower Small.



Sunflower at night.

Sunflower

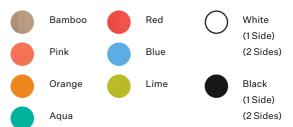




Seed System Kitset Bamboo Plywood Nylon Clips Light source required



Model	Diameter	Depth
SMALL	600mm (24")	130 mm (5")
LARGE	900mm (36")	180 mm (7")





Kōura Table Lamps.



Floral Table Lamp.



Coral Table Lamp.



Table Lamps

A powder-coated aluminium component which allows the fitting of our Coral 400mm/16", Kōura 500mm/20", and Floral 400mm/16" to a lamp base. The component is available in black and white options and comes with nylon fittings. These smaller lights make great table or bedside lamps, casting shadows against nearby walls.

Powdercoated Aluminium Nylon fixings Lamp base required

Model	Size	
CORAL	400mm (16")	
KOURA	500mm (20")	
FLORAL	400mm (16")	

Finish



White



Black



Navicula Medium. Simon Wilson Photography.



Navicula Small. Photo Simon Devitt.



Navicula Small. Photo Simon Devitt.



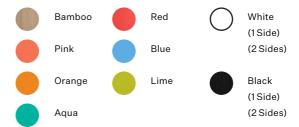
Navicula

Navicula is inspired by microscopic diatoms that float around in the oceans. They take more carbon out of the atmosphere than anything else - more than all the world's tropical rainforests.

Seed System Kitset Bamboo Plywood Nylon Clips LED Strip (Tridonic) 2700K 5m (15ft USA) cordset Stainless Suspensions



Model	Length	Width
SMALL	1500mm (60")	570mm (22")
MEDIUM	2000mm (78")	900mm (35")
LARGE	2500mm (98")	1000mm (39")





Tūī





Tūī . Tiger House, Havelock North.

Tūī





Tūī

Tūī are the real characters of Aotearoa's native bush. They hurtle through the bush with drumming wing-beats, miraculously avoiding branches whilst maintaining their cool charm. Their song is like no other: a series of clicks, gurgles and resonant, bell-like notes...some off our hearing scale! They have two dangling white wattles on their throats and around their shoulders is a necklace of interwoven rings which is the inspiration of our Tūī light. Half rings of bamboo are woven into a basket form that would sit perfectly over a dining table, kitchen counter or equally hanging in a stairwell or entrance void.

Diameter	Height
400mm (16")	500mm (20")
540mm (21")	680mm (27")
760mm (30")	950mm (37")
760mm (30")	950mm (37")
	400mm (16") 540mm (21")





Maru Small. Image courtesy P1 Design & Development.



Maru Large.



Maru Small.

Maru

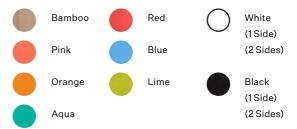



The effect of shadow play on surrounding walls and ceiling is Maru's hidden quality. The circular form is inspired by diatoms which are at the base of the entire oceanic food chain. The name Maru is found in both New Zealand Māori and Japanese languages, with references to the cycle of life.

Seed System Kitset
Bamboo Plywood
Nylon Clips
Built-in LED 15.6W 2700K
5m (15ft USA) cordset
Stainless Suspensions



Model	Diameter	Height
SMALL	1100mm (43")	200mm (8")
LARGE	1400mm (55")	250mm (10")





Toru





Toru

Toru



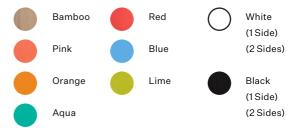


Toru

Toru is inspired by microscopic diatoms which live in water and produce 50% of the air we breathe. Based on our award-winning Navicula feature light, it is crafted from strong, multi-layered bamboo plywood creating a natural skeletal skin. The light is designed to have functional downward lighting as it can be installed either horizontally or vertically. Toru is ideal for over a dining table, a lounge, a foyer, in a reception or as a corner statement piece.

Seed System Kitset Birch Plywood Nylon Clips E26/E27 Lamp holder 2m (16ft USA) cordset

Model	Height/Length	Diameter
HORIZONTAL	445mm (18")	1100mm (43")
VERTICAL	1100mm (43")	445mm (18")





Cloud Large.



Cloud Large.



Cloud

Cloud lights were first launched in 2008 as part of the Spiral Islands installation of matching lights and settees. This was inspired by the clouds that David saw sitting over small islands all over the Pacific Ocean, which were used by Polynesian navigators to find islands from afar.

Seed System Kitset Bamboo Plywood Nylon Clips E26/E27 Lamp holder 5m (15ft USA) cordset Stainless Suspensions



Model	Length	Width
SMALL	1250mm (49")	1250mm (49")
LARGE	1717mm (68")	987mm (39")





Swell light.



Bounce light.



Roll light.





Ebb

The original design for the Ebb family came from the sketches of light-play on water ripples that David observed on his travels. Ebb is all about a directional arc that arrays around four different design forms. Ebb lights were first launched as fully assembled lamps made from plastic and wood components. In 2020 they were re-launched again and now the Ebb family of Swell, Drop, Roll and Bounce are made from ultra thin (0.7mm) Finnish birch plywood.

Seed System Kitset Birch Plywood Nylon Clips E26/E27 Lamp holder 2m (10ft USA) cordset

Model	Diameter	Height
SWELL	580mm (23")	250mm (10")
DROP	340m (14")	610mm (24")
ROLL	280mm(11")	750mm (30")
BOUNCE	450mm (18")	450mm (18")

Finish



Birch Ply

Options

Coral Cluster Floral Cluster Hinaki Cluster Kina Cluster Hinaki Spiral **Koura Cluster** Koura Spiral **Group Cluster**



Cascade Top

The Cascade system is designed to provide an easy hanging system for our current range of lights. The smaller sizes of Coral, Floral, Kina, Kōura and Hīnaki have been carefully grouped to maximize the effect of a cluster of lights.

Primary Material Painted 10mm MDF

<u>Dimensions</u> 590mm (23")W x 590mm (23")L x 40mm (2")H

Weight 1.9kg (4.2lb)

Package Dimensions 620mm (24")W x 620mm (24")L x 70mm (3")H

Package Weight Weight: 2.5kg (5.5lb)

<u>Suspensions</u> 4 x 5000mm stainless cable





