






Flax

Flax Pendant is based on the long slender leaves of the indigenous flax plant or harakeke in Maori that has long been grown for its valuable fibre. There is a Maori proverb about preserving important resources: If you cut the central stalk of the flax bush, where will the bellbird feed?

Flax comes in 2 sizes; 800mm and 1500mm. The plywood finish can be all natural or painted creating a wide range of colour options. The shallow form lends itself to lower ceiling spaces.





Features

Shipped Kitset

Seed System kitset lightshades are on average 1/30th of the volume of the assembled light. This aims to help minimize the effects of shipping and to reduce the design's environmental footprint.

Light sizes

David Trubridge kitset lightshades come in various sizes, making it easy to find the right size to any interior space whether it's small or large.

Compliance

CE

AS/NZS

(Declarations of conformity available on request).

EPD Certified

An EPD is a standardised and verified way of quantifying the environmental impacts of a product, based on a consistent set of rules that have been developed through a stakeholder consultation process.

Care Instructions

All wooden and/or polycarbonate lights are intended for use in dry interior conditions only and can be cleaned with a soft cloth dampened slighty in warm soapy water when the light is switched off. Do not use detergents.

Warranty

This light is warranted for three years from date of purchase for failure of parts.







Technical Data





Dimensions

Cordset*

Material

Fasteners

Suspension

Packaging

800mm/31" 1500mm/59" Width: 800mm / 31" Width: 1500mm / 59" Height: 220mm / 9" Height: 325mm / 13" Weight: 1.5kg / 3.30lb Weight: 7kg / 15.4lb 2m / 6.5ft 5m / 16.4ft Bamboo plywood Bamboo plywood (Sourced from FSC accredited factory) (Sourced from FSC accredited factory) Nylon Nylon Hangs on cord 3 x Suspension Wires

395mm x 335mm x 105mm 16" x 13" x 4" 0.014m³ / 0.5ft³ 2.1kg / 4.63lb 750mm x 590mm x 205mm 30" x 23" x 8" 0.091m³ / 3.2ft³ 9.5kg / 20.943lb

*Black comes with black cordset and fasteners. All others come with white cordset and clear fasteners. Custom lengths available on request.

Installation 1500mm/59"

Fixings for cone gripper (fixing screws NOT SUPPLIED). Note: Choose appropriate hardware to attach base plate (Fig.1) to ceiling substrate.

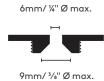
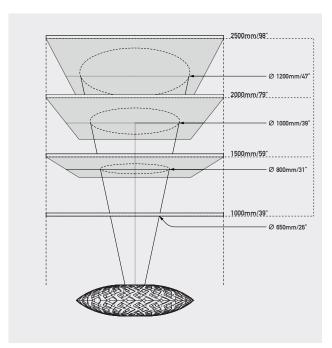


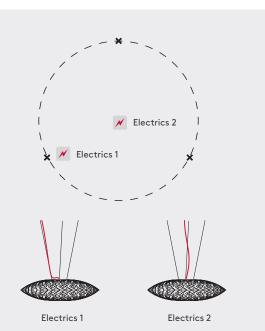
Fig 1. Base Plate



Step 1.

Decide upon hanging distance. Use the schematic diagram as a guide to pick a circle radius to be marked out on ceiling. This circle can be marked with a length of timber or string.

Options



Step 2.

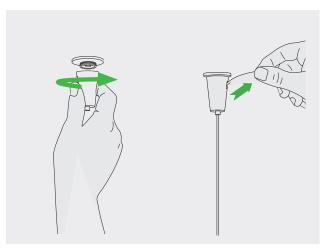
Mark 3 hanging points where your cone grippers will be located. You can either centrally locate the ceiling canopy or run the electric cord up one of the suspension wires.





Step 3. Unscrew baseplate.

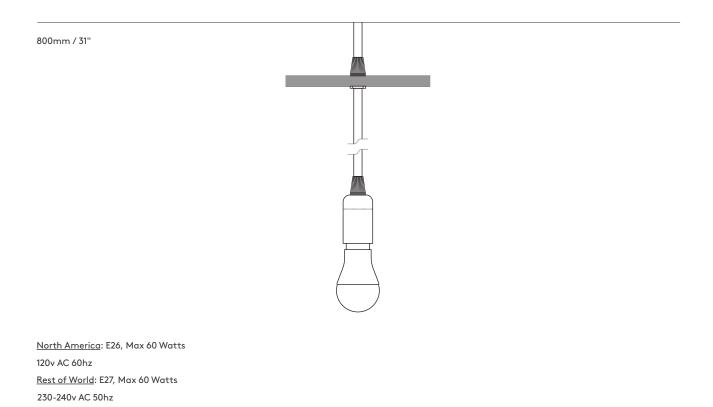
Step 4. Use appropriate fixing screw to mount base plate (Fig.1).

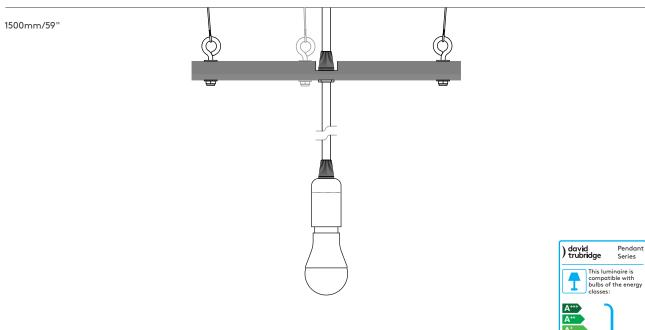


Step 5.

Remove cable from cone. Screw cone back onto baseplate. Re-insert cable and level light. Once desired position is set, trim excess cable.

Diagrams





North America: E26, Max 60 Watts 120v AC 60hz <u>Rest of World</u>: E27, Max 60 Watts 230-240v AC 50hz
 trubridge
 Series

 This luminaire is compatible with builts of the energy classes:

 A**

 A**

 B

 C

 D

 E

 884/2012

Finish Choices




Bamboo

All bamboo (our primary material) is secondary product, from renewable forests in China grown as a food source. We have visited these plantations and are satisfied with the quality of their systems.



Painted Lights

We use an acrylic low VOC (volatile organic compound) paint that is made in New Zealand. Colour swatches are available in all retailers. See the Resene website for more info. www.resene.co.nz





White 2 Sides